
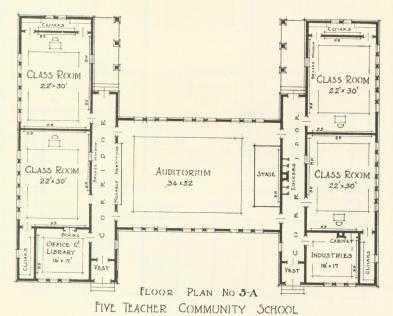



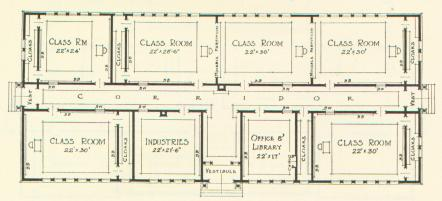
FIVE TEACHER COMMUNITY SCHOOL
TO FACE EAST OF WEST ONLY





To face North or South Only




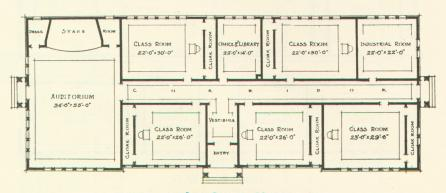


FLOOR PLAN NO 6


SIX TEACHER COMMUNITY SCHOOL

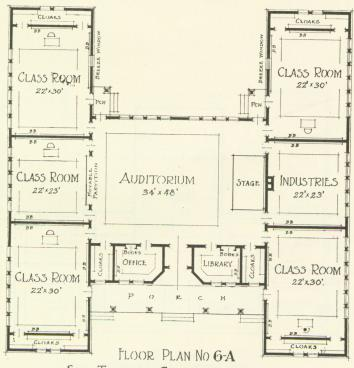
TO FACE EAST OR WEST ONLY





FLOOR PLAN NO 60
SIX TEACHER COMMUNITY SCHOOL
TO FACE EAST OR WEST ONLY





SIX TEACHER COMMUNITY SCHOOL TO FACE NORTH OR SOUTH ONLY